

CHIDZIVA TOBACCO PROCESSORS (PRIVATE) LIMITED





Week 25 - Zimbabwean FCV Market Report

SEASONAL AUCTION FIGURES UP TO 12/09/16 (DAY 109)

Seasonal	TSF	BTF	PTF	Total Auction 2016	Total Auction 2015	Percent Change %
Mass sold(kg)	23,105,676	7,784,604	4,756,289	35,646,569	46,121,969	-22.71%
Value(US\$)	59,417,885	19,075,960	12,611,898	91,105,743	112,565,013	-19.06%
Avg.price US\$/kg	2.57	2.45	2.65	2.56	2.44	4.72%
Rejected %	12.59%	16.57%	17.94%	14.23	15.57	-8.64%
Bales laid	365,335	133,184	76,775	575,294	751,065	-23.40%
Bales Sold	319,331	111,120	62,999	493,450	634,116	-22.18%
Rejected Bales	46,004	22,064	13,776	81,844	116,949	-30.02%
Avg.Bale Weight						
(kg)	72	70	75	72	73	-0.49%

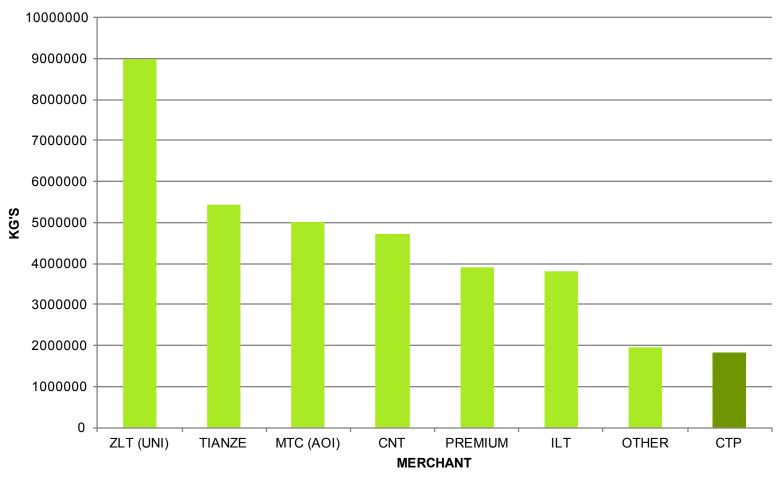
Auction Floors:

- As the season comes to an end, the auction floors closed on day 89 of the marketing season. The total crop sold on the auction floors finished at <u>35,646,569Kg's</u> for 2016.
- The total volume sold on the auction floors is 22.72% lower than the same period in 2015. The total crop size for 2016 has exceeded Zimbabwe's initial estimates of 160-185 million Kg's and has now amassed to <u>201,665,336 Kg's</u>



Auction Floor Purchases per Merchant:

Auction Floor - All Merchants





SEASONAL CONTRACT FIGURES PER COMPANY AS OF 12/09/16 (DAY 109)

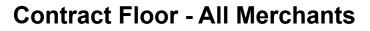
COMPANY	Mass sold (kg's)	Value \$US	Ave Price \$US	Rejection %	Ave bale Weight (kg's)
NT	31,778,293	108,366,855	3.41	4.12	99
TIANZE	27,265,422	100,076,108	3.67	5.43	107
MTC (AOI)	23,062,973	62,836,961	2.72	6.00	65
ZLT (UNI)	22,232,052	62,896,748	2.83	6.54	88
СТР	16,839,718	42,319,946	2.51	6.12	80
TRI	8,799,295	29,647,626	3.37	2.02	84
PREMIUM	19,425,189	51,908,361	2.67	1.15	73
CNT	10,457,278	28,191,026	2.70	9.72	75
OTHER	6,158,547	16,589,798	2.69	8.36	85
TOTAL CONTRACT 2016	166,018,767	502,833,430	3.03	5.24	84
TOTAL CONTRACT 2015	149,339,951	463,729,155	3.11	4.77	86
PERCENTAGE CHANGE %	11.17%	8.43%	-2.46%	9.97%	-2.68%

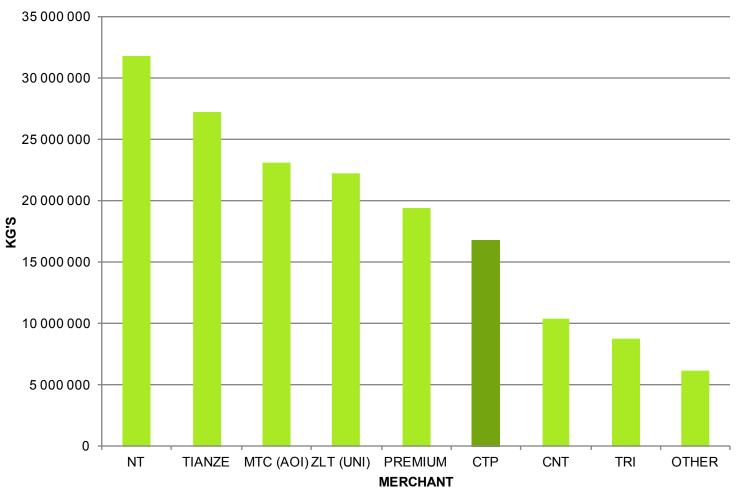
Contract Buying Floor Quality Styles and Offerings :

- The marketing season on the contract floors for 2016 has officially come to an end. The total mass sold in 2016 was 11.17% higher than in 2015 and finishes at <u>166,018,767Kg's</u>.
- The average price still remained lower than in the previous year, sitting at US/KG\$3.03 compared to US/KG\$3.13. This represents a 2.46% decrease when compared to the same period in 2015.



Contract Floor Purchases per Merchant:







PRICE TRENDS RELATING TO STYLES BEING OFFERED ON AUCTION AND DIRECT CONTRACT

Price indications (US\$/KG)	Week 25
Low quality Priming's(4 th and 5 th)	\$0.40 - \$0.60
Middle quality Priming's (2 nd and 3 rd)	\$0.60 - \$1.45
Good quality Priming's(1^{st} and 2^{nd})	\$1.45 - \$1.70
Middle quality Cutters (2^{nd} and 3^{rd})	\$2.00 - \$3.20
Good quality Cutters (1 st)	\$3.20 - \$4.20
Low quality leaf (4 th and 5 th)	\$1.20 - \$1.90
Middle quality Leaf (2 nd and 3 rd)	\$2.20 - \$4.20
Good quality leaf (1 st)	\$4.20 - \$5.20